
Cardinal Lot 25

AVIARY SERIES





1 Bed



1 Bath



607 Sq. Ft.



98,550 + tax

radiance parchment

carpet







thompson gray wood lap



delicate white paint



linear artic white 4x12



wilsonart scorched



NOTE: Renderings and color selections are for example only. Buyer is responsible for verifying selections and order details prior to purchasing.

vintage lace

shower tile

GET IN TOUCH

(256) 274-1150 info@sanctuaryatgreenmountain.com

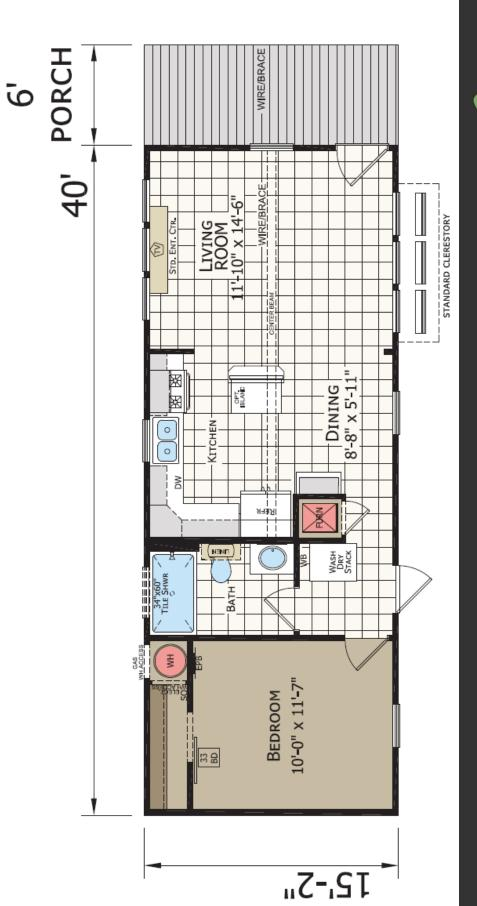




Grane Lot 25



Aviary Series



GET IN TOUCH

(256) 274-1150







Grane Lat 25



Aviary Series





GET IN TOUCH (256) 274-1150







Grave Lat 25



Aviary Series





GET IN TOUCH (256) 274-1150






Grane Lot 25



Aviary Series





GET IN TOUCH (256) 274-1150





STANDARD FEATURES

AVIARY SERIES - 1 BEDROOM

CONSTRUCTION

Floor Joists 2x6, 16" on Center

Steel I-Beam 99.5" Spread, 10" I-Beam 56' &

Under, 12" I-Beam 57' and Over

Sidewall 8' 2x4

Ceiling Vaulted

Ventilated Eaves Sides Vented 8" Hardi; 12" Solid

F&R Soffit

Floor Decking/Floor

Width

19/32" T&G OSB

Roof Pitch 6/12

Clerestory 30"x72" Windows with Transoms

SECONDARY BATH

Sinks Porcelain

Vanities 36" High w/ Toe Kick

Faucets Brush Nickel Metal Faucets

Counter Top Laminate

Counter Top Backsplash Ceramic Backsplash

Counter Top Edge Crescent

Toilet Elongated

Towel Bar/Tissue Holder Standard

Bath Exhaust Fan Standard

Bath Mirror Trimmed Mirror w/ Wrapped Trim

Secondary Bath Per Floor Plan

Tub/Shower

MASTER BATH

Sinks Porcelain

Drawer Bank 4 Drawer per Floor Plan

Vanities 36" High w/ Toe Kick

Faucets Brush Nickel Metal Faucets

Counter Top Laminate

Counter Top Backsplash Ceramic Backsplash Standard

Height

Toilet Elongated

Towel Bar/Tissue Holder Standard

Standard

Bath Mirror Trimmed Mirror w/ Wrapped Trim

Master Bath Shower/Tub Per Floor Plan

Window over Per Floor Plan

Tub/Shower

Bath Exhaust Fan

THERMAL

Floor Insulation R-11

Roof Insulation R-22

Wall Insulation R-11

FLOOR COVERING

Carpet Livewire in bedrooms only

Carpet Pad 1/2 Rebond w/ Carpet Tack Strip

Lino Diamondflor



STANDARD FEATURES

AVIARY SERIES

KITCHEN

Sinks 8" Deep Stainless Steel

Kitchen Faucet **Pulldown Faucet**

Laminate **Counter Tops**

Counter Top Bcksplsh 18" High Ceramic Backsplash

Counter Top Edge Crescent

Bcksplsh Behind Range Ceramic Backsplash

Range Hood Per Floor Plan

Dishwasher Black Whirlpool

Refrigerator Black 21 Cu Ft Side by Side

Icemaker Standard

Black Coil Top Electric Range Range

Island Accent Galvalume per Floor Plan

INTERIOR

1/2" Sheet Rock Wall Coverings

Tape & Texture Throughout w/Square Corners

Ceiling Tape & Texture w/ Large Center

Beam

Accent Wall Plank Living Room Wall Accent

Wood Shelves w/ White Barn **Closet Shelving**

Doors on Master Closet

Wood Shelves Pantry Shelving

Baseboard and Ceiling

and Door Trim

White Flat Craftsman

Cased Window Window Trim

Interior Doors Craftsman

2 Standard **Heavy Door Hinges**

Door Stops On Floor **CABINETS**

Crown Above all 2" Flat Plank

Overhead Cabinets

Cabinet Door/Stiles White Wood Cabinets/Stiles

Base Cabinet System Wood Drawer over Door

Overhead Lined Cabinets

Throughout

Maple

Cabinet Doors over

Range

Per Floor Plan

Center Shelves Overhead

& Base Cabinets

Maple

Refrigerator Cabinet Shelf over Refrigerator

Cabinet & Drawer

Hardware

6" Black Pulls

60" Entertainment Center in Living **Entertainment Center**

Room

Panel Box Décor Cover Panel Box

Kitchen Shelves Black Pipe Plank Shelves

Trash Drawer Cabinet Standard

Dresser in Bedrooms Standard

WINDOWS

Windows Thermopane Non Grid White

2" Value Mini Blinds

Window Sills/Facing White Cased Window w/ Sill



STANDARD FEATURES

AVIARY SERIES

ELECTRICAL

200 Amp Service Standard

Light Switches Toggle

USB Charger 1 Standard in Kitchen

Fan Wire & Brace 1 in Living Room and 1 on Porch

LIGHTING

Formal Dining Room 4" LED Can Lights per Floor Plan

Hall Bath 4" LED Can over Sink

Master Bath 4" LED Can over Sink &

Shower/Tub

Living Room 11" LED Pan Light/Brushed Nickel

& 4 Can Lights

Bedrooms 11" LED Pan Light/Brushed Nickel

Kitchen 4" LED Can Lights per Floor Plan

Walk-In Closets 4" LED Can Lights per Floor Plan

Master Bedroom Wall Flex Arm Snake Light per

Floor Plan

Standard

Front & Rear Exterior

Light

LED Coach Light

UTILITY

Plumb/Wire for Washer

& Dryer

Cabinent/Shelf over W/D Open Cubbie

PLUMBING/HEATING

Faucets Brush Nickel Metal Faucets

Furnace Upflow

Whole House Fan Standard

Furnace Door Standard

Water Heater 30 Gallon – Electric

Water Shut-Off Valves Standard

Master Shut-Off Standard

EXTERIOR

Fascia Smart Panel – Painted

Soffit Hardi Vented Side Soffit

Shingles Galvalume Roof

Siding Smart Panel/Painted

Exterior Window Trim 6"x3/4" Window Trim

Water Faucet Outside Water Faucet

Front Door Glass Door w/ Blinds

Rear Door Per Floor Plan

Exterior Porch Accent Galvalume Per Floor Plan

Bumpout on Porch Standard Per Floor Plan

Galvalume Ceiling Standard Per Floor Plan

Perimeter Skirting Standard

Deck with stairs off of back door

Heating & Air 2-Head Ductless Minisplit



INCLUDED UPGRADES

LOT 25: CARDINAL

BEDROOMS

Floor Coverings Raindance Carpet

KITCHEN

Sink Farm Sink

Light Rope Pendant Black

Refrigerator 25' Side-by-Side Stainless Steel with Icemaker

Range Smooth Top Electric Range – Stainless Steel

Microwave Stainless Steel

Dishwasher 24" Stainless Steel

ELECTRICAL

Thermostat Programmable